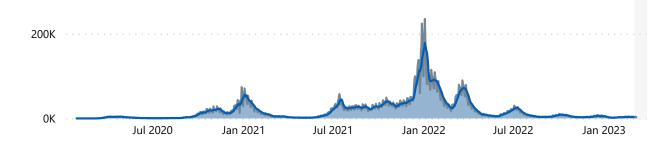
### People tested positive

Last 7 days 26,329

Total 20,656,177

Daily cases by specimen date

■New Cases ■ Cases 7 day average



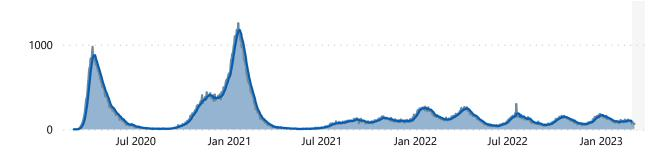
## Deaths within 28 days of a positive test

Last 7 days

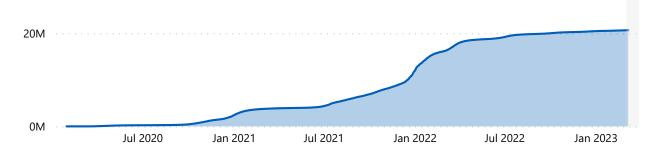
Total 184,317

Daily deaths by date of death

New Deaths Deaths 7 day average



#### Cumulative cases by specimen date



Cumulative deaths by date of death



Cumulative total cases for Birmingham

374,981 Cases 32,877.90 Rate per 100,000 30/01/2020 08/03/2023

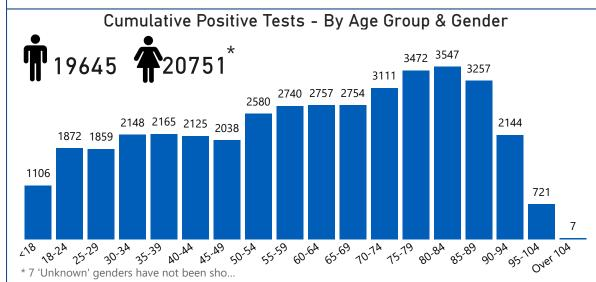
# **Cumulative Summary Report - UHB**

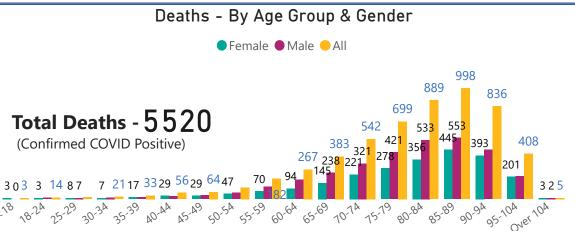
# (04 March 2020 - 09 March 2023)

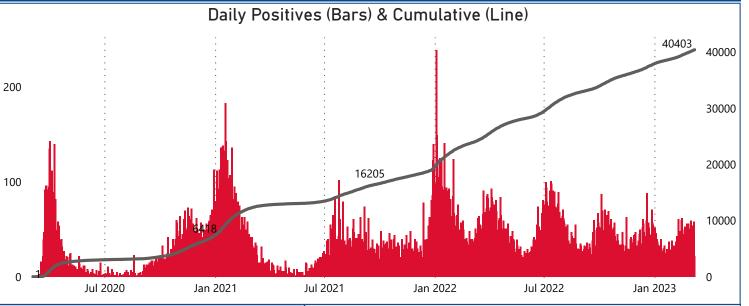
Data Updated - 14:30

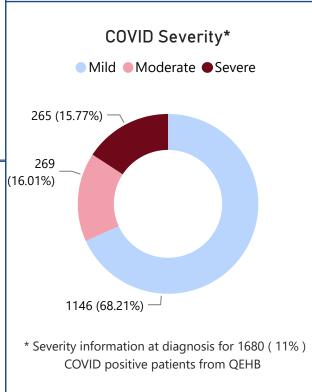


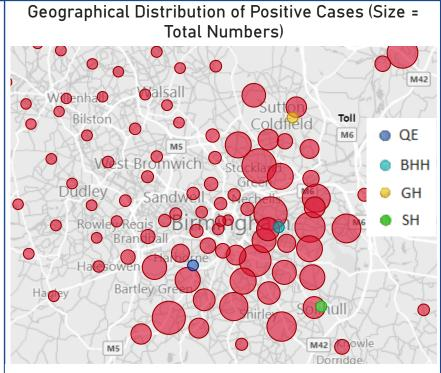
Sites	Total Tested	Total Positive	Current Positive Inpatients
Good Hope Hosp.	68593	9134	71
Heartlands Hosp.	110811	14201	102
Queen Elizabeth Hosp.	133903	15856	114
Solihull Hosp.	13413	1212	17
Total	326720	40403	304



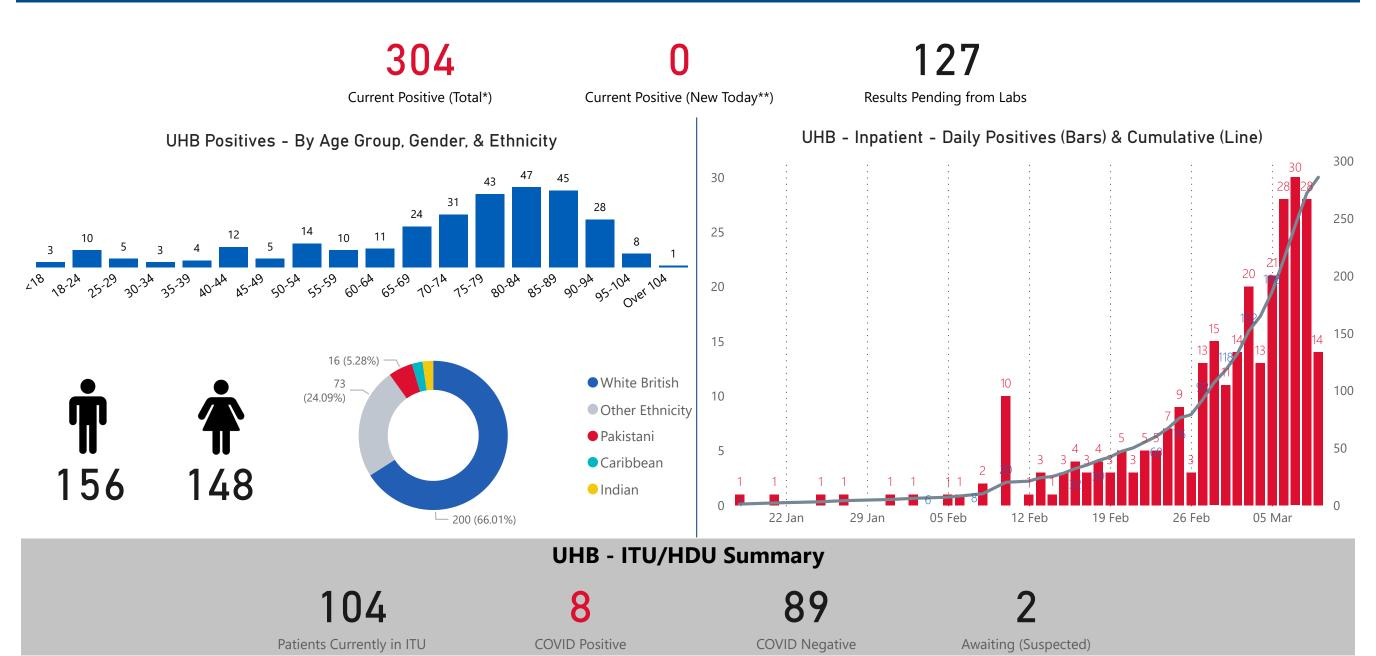












<sup>\*</sup> The Total tested or suspected = Positives (current inc. new today figures) + total negative (current inc. new today figures) + total suspected (labs)

<sup>\*\*</sup> New today results are based on the test authorisation date i.e. any test authorised today are new





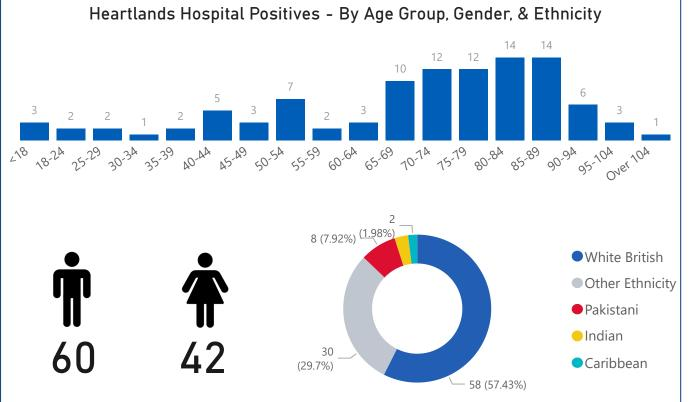
0

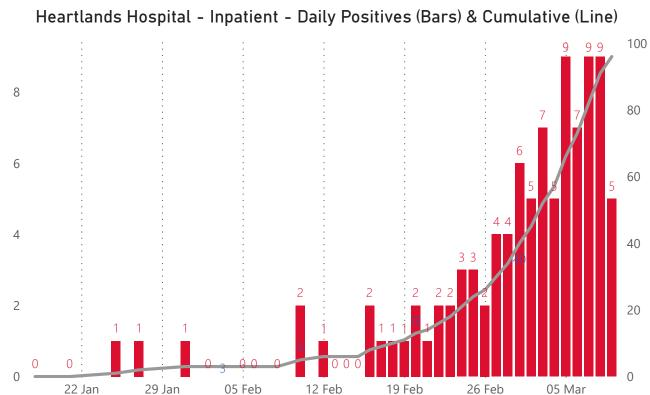
52

Current Positive (Total\*)

Current Positive (New Today\*\*)

Results Pending from Labs





## **BHH - ITU/HDU Summary**

27

3

22

2

Patients Currently in ITU

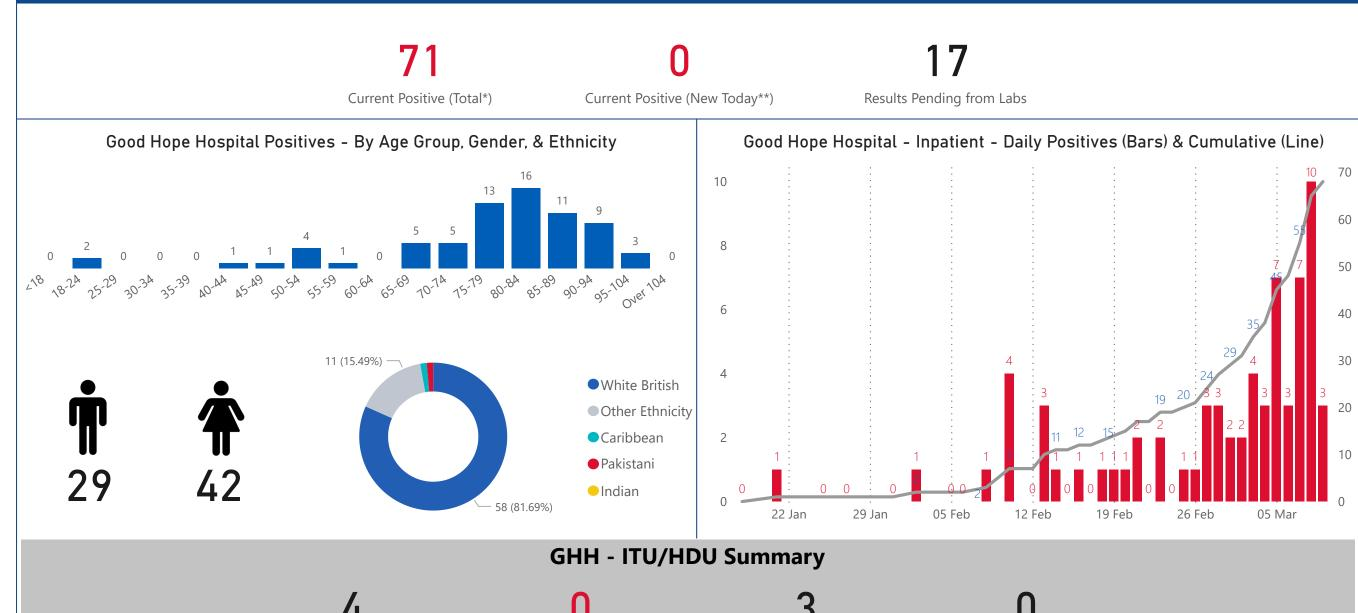
**COVID** Positive

Negative Awaiting (Suspected)

<sup>\*</sup> The Total tested or suspected = Positives (current inc. new today figures) + total negative (current inc. new today figures) + total suspected (labs)

<sup>\*\*</sup> New today results are based on the test authorisation date i.e. any test authorised today are new





**COVID** Negative

Awaiting (Suspected)

**COVID Positive** 

Patients Currently in ITU

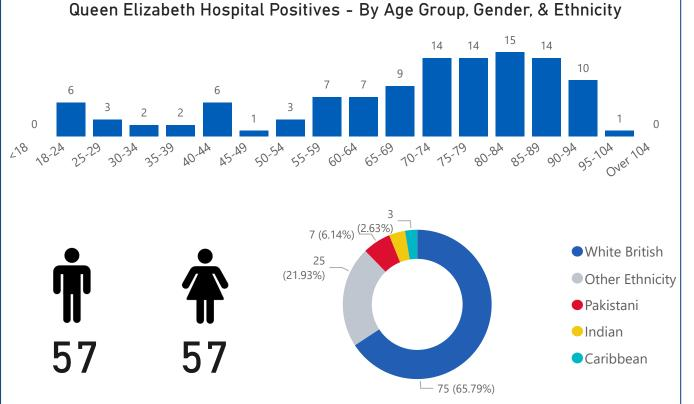
<sup>\*</sup> The Total tested or suspected = Positives (current inc. new today figures) + total negative (current inc. new today figures) + total suspected (labs)

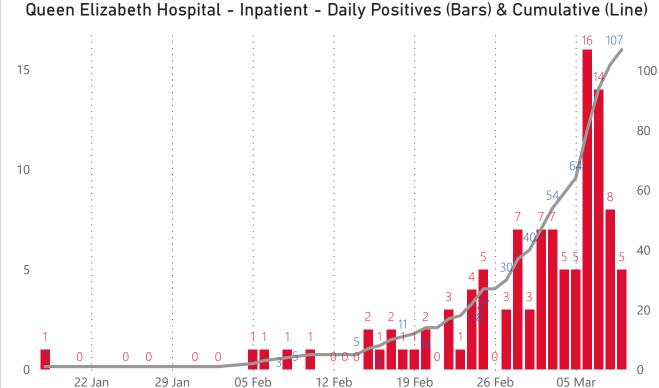
<sup>\*\*</sup> New today results are based on the test authorisation date i.e. any test authorised today are new





Results Pending from Labs







73

5

64

0

Patients Currently in ITU

**COVID** Positive

**COVID** Negative

Awaiting (Suspected)

<sup>\*</sup> The Total tested or suspected = Positives (current inc. new today figures) + total negative (current inc. new today figures) + total suspected (labs)

<sup>\*\*</sup> New today results are based on the test authorisation date i.e. any test authorised today are new

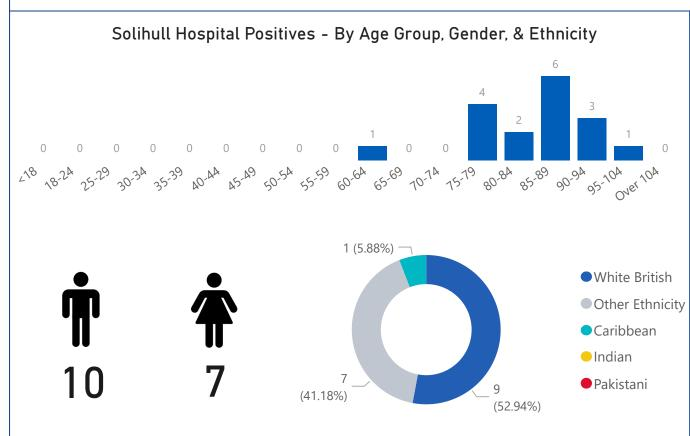


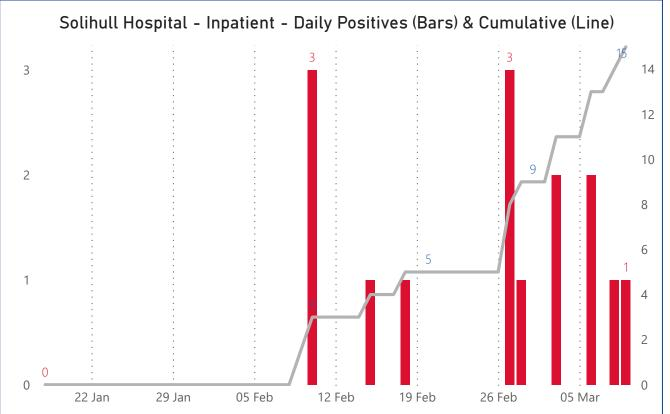




17

v Today\*\*) Results Pending from Labs





<sup>\*</sup> The Total tested or suspected = Positives (current inc. new today figures) + total negative (current inc. new today figures) + total suspected (labs)

<sup>\*\*</sup> New today results are based on the test authorisation date i.e. any test authorised today are new